

## NISSAN NAVARA



Contents | Exterior design | Interior design | Technology & Performance | Style & Accessories | Technical Specifications | Price List | Commitments | Print | Close







## LOOK & FEEL

EXTERIOR DESIGN 4
INTERIOR DESIGN 10

# TECHNOLOGY & PERFORMANCE

NISSANCONNECT PREMIUM	14
INTERIOR SPACE	16
DETAILS	18
SAFETY & SECURITY	20

# STYLE & ACCESSORIES

ACCESSORIES	22
COLOURS/TRIMS	24
ALL ABOUT NISSAN	26

## WILD AT HEART NISSAN NAVARA

OPEN ROAD. OPEN SPACE.

OPEN MIND: LIVE TO THE MAX IN THE NISSAN NAVARA - A FULLY FLEXIBLE FIVE-SEATER WITH ALL MOD CONS.

STRONGER, TOUGHER AND MORE POWERFUL THAN EVER, IT'S BUILT FOR BIG ADVENTURE.

more on www.nissan.co.uk/navara

CONTENTS

INTRODUCING NISSAN NAVARA

Print | Close



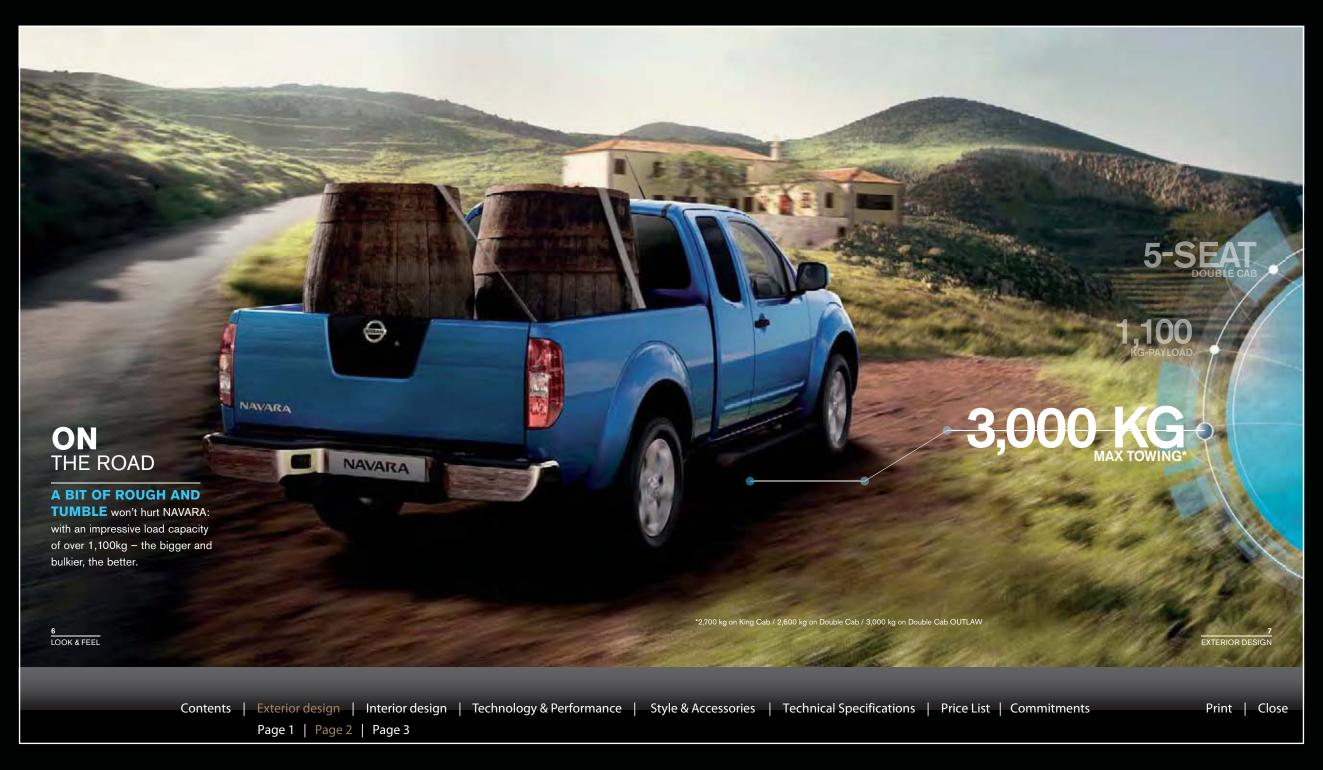


Contents | Exterior design | Interior design | Technology & Performance | Style & Accessories | Technical Specifications | Price List | Commitments









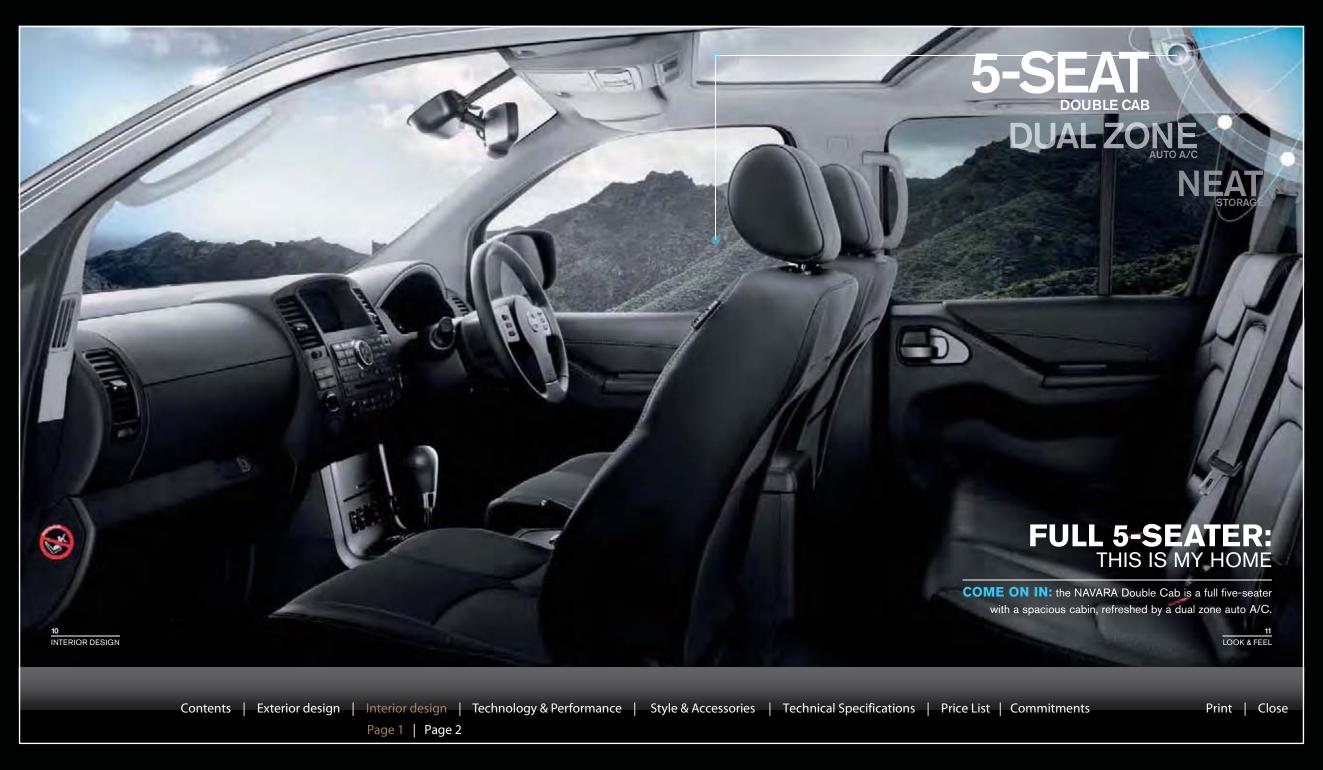
























14
TECHNOLOGY & PERFORMANCE

NISSAN CONNECT PREMIUM

Contents | Exterior design | Interior design | Technology & Performance | Style & Accessories | Technical Specifications | Price List | Commitments | Print | Close

Page 1 | Page 2 | Page 3 | Page 4









# SHARE MY SPACE

THE SECOND ROW SEATS split 60:40 and have a clever folding mechanism to create even more room for luggage.

LUGGAGE SPACE 5-SEAT DOUBLE CAB

 $^{\star}$  Specification varies by grade, please see UK technical specification for full details.

17 INTERIOR SPACE

Print | Close

Contents | Exterior design | Interior design | Technology & Performance | Style & Accessories | Technical Specifications | Price List | Commitments

Page 1 | Page 2 | Page 3 | Page 4










**NAVARA's** got a practical bed size with well over a metre of useful space between the wheel arches.

THE STREAMLINED, tubular roof rack (standard on Tekna grade) is shaped to reduce wind resistance and can carry 56kg.

C-CHANNEL TIE-DOWN
SYSTEM. Ideal for securing all shapes of cargo for safe transportation, the system consists of four innovative channels running the length of the pick-up bed – including two fixed to the bed floor – and one running the width, plus four heavy duty cleats that move to where you need a tie-down point. This flexible system allows any type of load, however awkward, to be secured quickly and safely and is standard from Acenta grade.



18
TECHNOLOGY & PERFORMANCE

Contents | Exterior design | Interior design | Technology & Performance | Style & Accessories | Technical Specifications | Price List | Commitments

Page 1 | Page 2 | Page 3 | Page 4







#### STABLE AND SOUND.

Nissan's Electronic Stability Protection system automatically activates the ABS, traction and control features to help you handle difficult manoeuvres.



#### **ROTARY 4X4 SWITCH** Turn the dial to shift from 4X4 to 4X2 and back again option locks the rear



**DIFFERENTIAL LOCK.** In extreme conditions, this differential so you never have to stop advancing.



**SAFE AND SOUND:** all-round airbags are there if you need them.

\* 2,700 kg on King Cab / 2,600 kg on Double Cab / 3,000 kg on Outlaw

Specification varies by grade, please see UK technical specification for full details.

SAFETY AND SECURITY

Contents | Exterior design | Interior design | Technology & Performance | Style & Accessories | Technical Specifications | Price List | Commitments

Page 1 | Page 2 | Page 3 | Page 4





ACCESSORIES

THE FINAL TOUCH



- 1) Velour textile mats
- 2) Standard textile mats
- 3) Rubber mats
- 4) Bedliner and plastic tool box
- 5) Hard top X-Line
- **6-7)** Tow bar flanged or fixed
- 8) Wind deflectors
- 9) Illuminated side bars
- **10)** Front parking sensors
- 11) Foglamp rings
- 12) Hood deflector
- 13) Chrome mirror caps\*

\*Standard on Tekna & Outlaw grades







22 STYLE & ACCESSORIES

ACCESSORIES

Print | Close

Contents | Exterior design | Interior design | Technology & Performance | Style & Accessories | Technical Specifications | Price List | Commitments

Page 1 | Page 2 | Page 3





## COLOURS





\* ELECTRIC BLUE - M - RAK

CAYMAN BLUE - M - BW9

ALBASTAR WHITE - S - QM1





STARBURST SILVER - M - KLO







SLATE - M - KAP









METALLIC BLACK - M - GNO

\*Ends January 2014

M = METALLIC - S = SOLID

TRIMS



VISIA\_

Black cloth





**ACENTA** Black cloth

TEKNA/OUTLAW Black leather



COLOURS/TRIMS

Print | Close


Contents | Exterior design | Interior design | Technology & Performance | Style & Accessories | Technical Specifications | Price List | Commitments Page 1 | Page 2 | Page 3



COLOURS

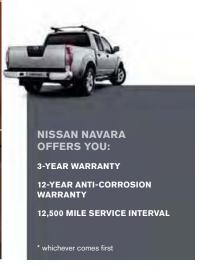






#### AT NISSAN, YOU BRING OUT THE BEST IN US.

You spark our imagination. You provoke our ingenuity. You inspire us to change the rules and innovate. And at Nissan, innovation is not just about additions and extensions; it's about crossing the line to reinvent the status quo. It's about developing unexpected solutions to satisfy your wildest and most pragmatic desires. At Nissan, we design cars, accessories and services that break the mould - making the practical exciting and the exciting practical to offer you a more exhilarating driving experience everyday.



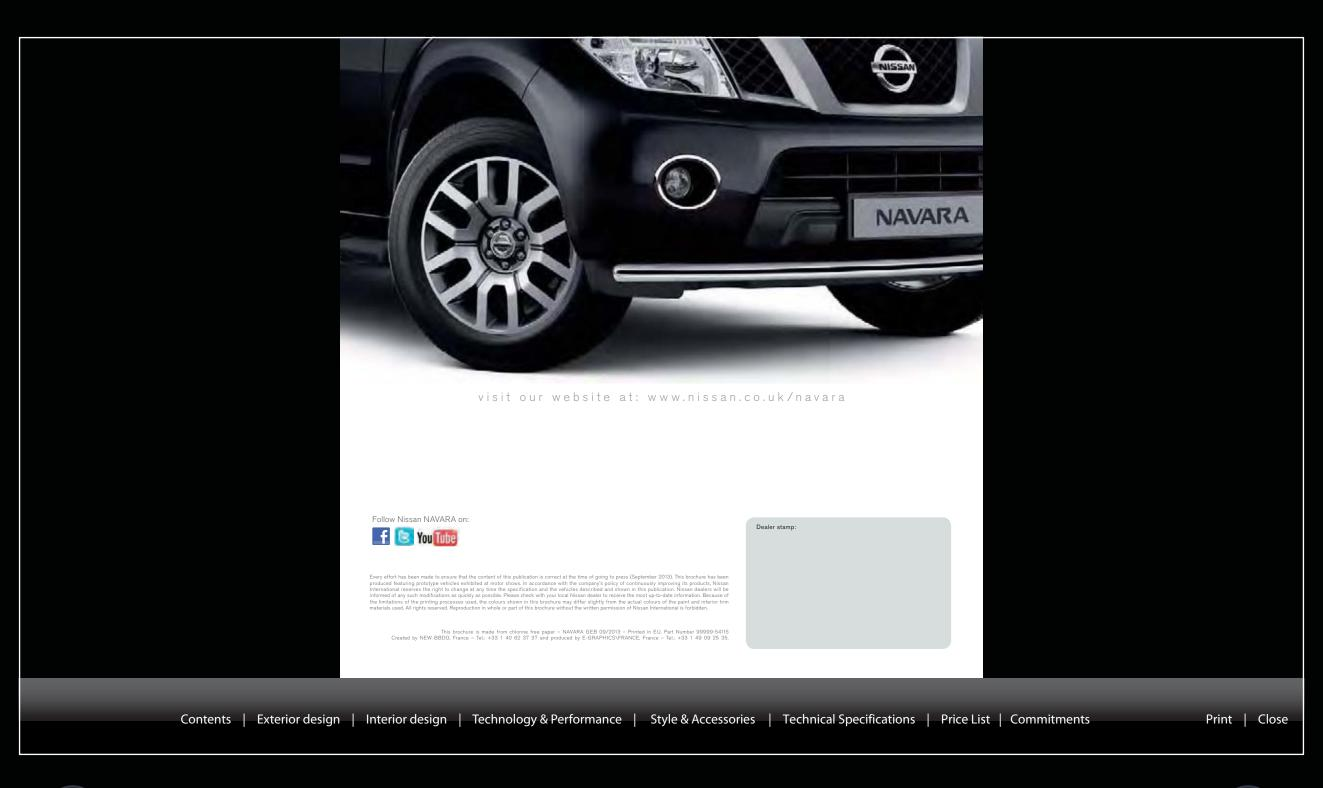
26 ALL ABOUT NISSAN

ALL ABOUT NISSAN

Contents | Exterior design | Interior design | Technology & Performance | Style & Accessories | Technical Specifications | Price List | Commitments Print | Close
Page 1 | Page 2 | Page 3

















The Navara is all about freedom. including freedom of choice. That's why we offer a Double Cab or King Cab, two transmissions, five core grades - quite apart from the range of colours and accessories that all let you create your perfect, personalised Navara.



#### VISIA

DOUBLE CAB STANDARD FEATURES

#### DRIVE TRAIN

- 2.5 dCi with 144 PS / 350 Nm
- Part-time 4-wheel drive
- Low ratio gearbox

#### **EXTERIOR**

- 17" Alloy wheels (x4)
- Door mirrors with indicator/puddle lamp
- Tailgate lock
- One-handed tailgate release
- Tube rear bumper
- Tailgate lock

#### SAFETY AND SECURITY

- ESP (Electronic Stability Programme)
- ABS with EBD and Brake Assist
- Driver and passenger airbags
- Active front headrests
- 3-point rear seatbelts
- ISOFIX child seat anchoring points x2
- Superlocking for Cab
- NATS alarm
- NATS engine immobiliser
- · Safety Kit (Warning Triangle, First Aid Kit and 2 High Visibility Jackets)

#### INTERIOR

- Cloth seat material
- 60/40 split foldable rear bench

#### COMFORT AND CONVENIENCE

- Manual Air Conditioning
- Electrically adjustable door mirrors
- Rotary selectable 4WD switch
- Remote central door locking
- · Electric front and rear windows
- · Power assisted steering
- Tilt adjustable steering wheel
- CD/ Radio audio
- Bluetooth telephone integration
- 2 Speakers

OPTIONS AT EXTRA COST · External cab guard frame

#### **ACENTA**

KING CAB OR DOUBLE CAB **FEATURES ADDITIONAL TO VISIA** 

#### DRIVE TRAIN

- 2.5 dCi with 190 PS / 450 Nm
- Part-time 4-wheel drive
- · Low ratio gearbox

#### EXTERIOR

- Chrome grille
- · Front fog lights
- Body coloured door mirrors
- Side steps
- Rear step bumper load area
- · C-Channel moveable tie-down point

#### SAFETY AND SECURITY

- Side & curtain airbags
- 3-point rear seatbelts (x3 on Double Cab, x2 on King Cab)
- ISOFIX child seat anchoring points x2 (Double Cab)

#### INTERIOR

- 60/40 split foldable rear bench seat (Double Cab only)
- Rear jump seats with under seat storage (King Cab only)
- · Leather steering wheel, gear knob and handbrake
- Driver's seat height adjust
- Map reading light
- Sunglasses holder

Contents | Exterior design | Interior design | Technology & Performance | Style & Accessories

## COMFORT AND CONVENIENCE

- Dual zone climate control
- Heated door mirrors Cruise control with speed limiter
- Drive computer
- Electric front and rear windows (front only on King Cab)
- USB iPod connectivity
- 6 Speakers

#### OPTIONS AT EXTRA COST

• External cab guard frame

## **TEKNA**

#### DOUBLE CAB FEATURES ADDITIONAL TO ACENTA

### **EXTERIOR**

- Roof rails • Chrome power folding mirrors with
- indicator/puddle lamp
- Pop up headlamp washers
- Rear privacy glass

#### INTERIOR

- Graphite leather seats\*
- Heated front seats
- · Power adjust driver's seat
- Illuminated footwell
- Aluminium front door entry guards

- COMFORT AND CONVENIENCE
- Rain sensing windscreen wipers Automatic headlamps
- · Auto dim rear view mirror
- Steering wheel audio controls

#### **OPTIONS AT EXTRA COST**

- Nissan Connect Premium with:
- -7" touch screen -HDD Satellite Navigation
- -HDD music server -USB iPod connectivity
- -DVD movie playback (whilst
- vehicle is stationary)
- -Rear Parking camera

#### **OUTLAW V6** DOUBLE CAB FEATURES ADDITIONAL TEKNA

#### DRIVE TRAIN

- 3.0 dCi V6 231PS/550Nm
- 7-speed auto transmission

#### INTERIOR

Electric sunroof

#### **EXTERIOR**

■ 18" alloy wheels (x5)

#### COMFORT AND CONVENIENCE

- · Nissan Connect Premium with:
- -7" touch screen
- -HDD Satellite Navigation
- -HDD music server
- -USB iPod connectivity -DVD movie playback (whilst
- vehicle is stationary) - BOSE™ speaker system

\* Some parts of leather seats may contain artificial leather



Technical Specifications | Price List | Commitments





# **NAVARA**

	King Cab	Double Cab									
VERSION	ACENTA	VISIA	ACENTA/TEKNA	TEKNA	OUTLAW V6						
DRIVE TYPE	Part-time 4WD	Part-time 4WD	Part-tim	Part-time 4WD							
ENGINE	YD25 Kai3	YD25 kai3	YD25	V9X							
TRANSMISSION	Manual				Auto						

ENGINE DESCRIPTION							
Engine Code			YD25 Kai3	YD25 Kai3	YD25 Kai3	YD25 Kai3	V9X
No. of cylinders, configuration			4. in line	4, in line	4, in line	4, in line	V6 65°
Valves per cylinder			4. DOHC	4. DOHC	4. DOHC	4. DOHC	4
Air intake system			Turbo VNT Intercooler	Turbo VNT Intercooler	Turbo VNT Intercooler	Turbo VNT Intercooler	Turbo Intercooler
Control system			ECM	ECM	ECM	ECM	ECM
Cylinder block and head			Iron/ Al	Iron/ Al	Iron/ Al	Iron/ Al	CGI (block)/Al (head)
Engine capacity		CC	2488	2488	2488	2488	2991
Bore x Stroke		mm	89 x100	89×100	89×100	89×100	84x90
Compression ratio			15:01	15:01	15:01	15:01	16:01
Compression ratio			Chain driven	Chain driven	Chain driven	Chain driven	Single stage chain
Valve actuation			Direct (Graded shims)	Direct (Graded shims)	Direct (Graded shims)	Direct (Graded shims)	Roller Finger Follower (RFF) + Hydraulic Lash Adjuster (HLA
Valve size (intake/exhaust)		mm	28.55 / 25.95	28.55 / 25.95	28.55 / 25.95	28.55 / 25.95	25.8/23.8
Valve timing (intake/exhaust)	opening	°BTDC	2 / 226	2 / 226	2 / 226	2 / 226	19/246
valve tilling (intaker exhaust)	closing	°ATDC	210/-2	210 / -2	210 / -2	210 / -2	228/13.5
Electric throttle	Closing	AIDC	Yes	Yes	Yes	Yes	220/10 <sub>1</sub> 0 Yes
Combustion principle			Compression ignition	Compression ignition	Compression ignition	Compression ignition	Compression ignition
			Toroidal	Toroidal	Toroidal	Toroidal	Compression ignition  Toroidal
Combustion chamber shape		_	Ioroidai		10101001	Ioroidal	Toroida
Bearings			5	5	5	<u>J</u>	4
Fuel pump			Denso HP-3	Denso HP-3 Diesel / Biodiesel (B10 max)	Denso HP-3 Diesel / Biodiesel (B10 max)	Denso HP-3	Bosch CP1H Diesel / Biodiesel (B10max)
Fuel type		ONLOON	Diesel / Biodiesel (B10 max) CN51	= = = = = = = = = = = = = = = = = = = =		Diesel / Biodiesel (B10 max)	
Fuel type - CN or RON	min	CN/RON		CN51	CN51	CN51	CN51
Fuel supply		_	Direct injection + Common rail	Direct Injection + Common rail	Direct Injection + Common rail	Direct Injection + Common rail	Common rail direct multi-injection
Emission control system			EGR + Catalyst + DPF	EGR + Catalyst + DPF	EGR + Catalyst + DPF	EGR + Catalyst + DPF	EGR + Catalyst + DPF
Cold start			Electronic Glow Plug Control Unit	Electronic Glow Plug Control Unit	Electronic Glow Plug Control Unit	Electronic Glow Plug Control Unit	Electronic Glow Plug Control Unit
Balancer assembly shafts			with	without	with	with	-
Oil capacity (min/max)		1	5.3 / 6.7	5.3 / 6.7	5.3 / 6.7	5.3 / 6.7	4,0 / 6,5
Oil Pan			Al / Steel	Al / Steel	Al / Steel	Al / Steel	Aluminium
ENGINE PERFORMANCE (according to EC 80/1269 directive)						/	
Maximum engine power		kW(PS)/rpm	140 (190)/ 3600	106(144)3600	140 (190)/ 3600	140 (190)/ 3600	170(231)/ 3750
Maximum engine power		bhp	187.7	142:08	187.7	187.7	228
Maximum engine torque		Nm (kgm)/rpm	450/2000	350/1600	450/2000	450/2000	550/1750
Emission class			Euro 5	Euro 5	Euro 5	Euro 5	Euro 5
TRANSMISSION SPECIFICATION							
Clutch type			Dry Plate Mech.	Dry Plate Mech.	Dry Plate Mech.	Torque Converter	Torque Converter
Transmission type			6 Speed M/T	6 Speed M/T	6 Speed M/T	5 Speed A/T	7 Speed A/T
Gear ratio	1st		4.692	4.692	4.692	3.827	4.886
	2nd		2.705	2.705	2.705	2.368	3.169
	3rd		1.747	1.747	1.747	1.52	2.027
	4th		1.291	1.291	1.291	1.000	1.411
	5th		1.000	1.000	1.000	0.834	1.000
	6th		0.827	0.827	0.827	-	0.864
	7th					-	0.774
	Rev		4.260	4.260	4.260	2.613	4.041
Final drive			3.692	3.692	3.692	3.538	3.133
Transfer ratio (in 4Lo mode)			2.625	2.625	2.625	2.625	2.625
Driven wheels			4WD	4WD	4WD	4WD	4WD
SECURITY							
Thatcham Security Rating			10	10	10	11	11
PERFORMANCE							
Maximum speed (Vmax)		mph (km/h)	112 (180)	104(168)	112(180)	111(178)	121 (195)
Accel. 0-100 km/h (0-62mph)		sec	10.8	13.1	11.1	10.7	9,3
Frontal area		(m**2)	2.76	2.76	2.76	2.76	2.76
		Cd	0.41	0.43	0.43	0.43	0.43

Contents | Exterior design | Interior design | Technology & Performance | Style & Accessories | Technical Specifications | Price List | Commitments |
Page 1 | Page 2 | Page 3 | Page 4 | Page 5





			King Cab	Double Cab						
ERSION			ACENTA	VISIA	ACENTA/TEKNA	TEKNA	OUTLAW V6			
PRIVE TYPE			Part-time 4WD	Part-time 4WD	Part-time	Part-time 4WD				
NGINE			YD25 Kai3	YD25 kai3	YD25	Kai3	V9X			
RANSMISSION			Manual	Manual	Manual	Auto	Auto			
			Mariadi	- Wanda	wana	Auto	Auto			
JEL CONSUMPTION (according to EC 1999/100 directive)										
uel tank capacity			80	80	80	80	80			
Irban cycle 1)		mpg (I/100km)	26.4 (10.7)	27.4 (10.3)	26.4 (10.7)	24.6 (11.5)	22.2 (12.7)			
xtra urban 1)		mpg (I/100km)	39.8 (7.1)	40.4 (7.0)	39.8 (7.1)	38.2 (7.4)	37.2 (7.6)			
ombined 1)		mpg (I/100km)	33.6 (8.4)	34.5 (8.2)	33.6 (8.4)	31.8 (8.9)	29.7 (9.5)			
O2 mass emission (combined)		g/km	222	215	222	235	250			
OISE (according to EC 1999/101 directive)										
riving noise level		(dB(A))	75	75	75	75	75.4			
tanding noise level		(dB(A))/rpm	80	80	80	81	79.5			
XTERIOR DIMENSIONS			5296	5296	5296	5296	5296			
verall length (Rr Bumper Step type)		mm	5222	5296	5296	5296	5296			
verall length (Without Rr Bumper) verall width (excl. mirrors)		mm mm	1848	1040	1949	1949	1040			
ax Overall height (w/o roofrails)	Max	mm	1783	1797	1795	1795	1795			
lax Overall height (with roofrails)	Max	mm		-	1905	1905	1906			
/heelbase	IVIGA	mm	3200	3200	3200	3200	3200			
verhang	Front	mm	866	866	866	866	866			
verhang (Rr Bumper step type)	Rear	mm	1230	1230	1230	1230	1230			
verhang (with Rr Bumper)			1156	1156	1156	1156	1156			
ack	Front	mm	1570	1570	1570	1570	1570			
rack	Rear	mm	1570	1570	1570	1570	1570			
OORS & SEATING CAPACITY										
umber of seats	1st Row		2	2	2	2	2			
	2nd Row		2	3 1118.5	3 1118.5	3 1118.5	1118.5			
por length	Front Rear	mm mm	1118.5 596	1118.5	1118.5	1118.5 874	874			
oor opening angle	Front	•	65	65	65	074 85	0/4 65			
oor opening angle	Rear	0		76	76		76			
ED SIZE	Near			10	10		, ,			
	Floor	mm	1861	1511	1511	1511	1511			
ength	Тор	mm	1837	1487	1487	1487	1487			
fidth	Floor	mm	1560	1560	1560	1560	1560			
	Тор	mm	1496	1496	1496	1496	1496			
/idth (between wheelarches)		mm	1130	1130	1130	1130	1130			
pening width		mm	1432	1432	1432	1432	1432			
eight		mm	457	457	457	457	457			
ITERIOR PACKAGING		m	1780	2130	2130	2130	2130			
ffective interior length (A-Pillar ~ Back panel) ront head room (w/o sunroof)		mm mm	1780	2130	2130	2130	2130			
ont head room (with sunroof)		mm				-	73			
econd row head room		mm	50	90	90	 90	90			
ont knee room		mm	632	632	632	632	632			
econd row knee room		mm	448	612	612	612	612			
ont shoulder room		mm	1480	1480	1480	1480	1480			
econd row shoulder room		mm	1394	1480	1480	1480	1480			
ont HIP room		mm	1480	1480	1480	1480	1480			
econd row HIP room		mm	1366	1480	1480	1480	1480			
		kg	1990	2085	2085	2100	2150			
rb weight				3210	3210	3210	3240			
rb weight oss vehicle weight		kg	3110	3210	0210					
rb weight oss vehicle weight aximum payload		kg kg	1215	1250	1250	1210	1130			
arb weight ross vehicle weight aximum payload rrmissible axle weight front		kg kg kg	1215 1370	1250 1470	1250 1470	1210 1470	1530			
erb weight ross vehicle weight aximum payload ermissible axle weight front ermissible axle weight rear		kg kg kg kg	1215 1370 1960	1250 1470 1960	1250 1470 1960	1210 1470 1960	1530 2033			
erb weight ross vehicle weight aximum payload armissible axle weight front ermissible axle weight rear ax. towing capacity weight braked @ 12%		kg kg kg kg kg	1215 1370 1960 2700	1250 1470	1250 1470	1210 1470	1530			
erb weight oss vehicle weight aximum payload ermissible axle weight front ermissible axle weight rear ax. towing capacity weight braked @ 12% ax. trailer weight unbraked		kg kg kg kg kg	1215 1370 1960 2700 750	1250 1470 1960 2600 750	1250 1470 1960 2600 750	1210 1470 1960 2600 750	1530 2033 3000 750			
VEICHTS erb weight ross vehicle weight laximum payload ermissible axle weight front ermissible axle weight rear lax. towing capacity weight braked @ 12% lax. trailer weight unbraked ermissible vertical force on hitch ball		kg kg kg kg kg	1215 1370 1960 2700	1250 1470 1960	1250 1470 1960	1210 1470 1960	1530 2033			

<sup>1)</sup> MPG figures are obtained from laboratory testing, in accordance with 2004/3/EC and intended for comparisons between vehicles and may not reflect real driving results. (Optional equipment, maintenance driving behaviour, road and weather conditions may affect the official results).

Contents | Exterior design | Interior design | Technology & Performance | Style & Accessories | Technical Specifications | Price List | Commitments | Print | Close |
Page 1 | Page 2 | Page 3 | Page 4 | Page 5





		King Cab		Doul	ble Cab	
VERSION		ACENTA		ACENTA/TEKNA	TEKNA	OUTLAW V6
DRIVE TYPE		Part-time 4WD	Part-time 4WD	Part-tin	ne 4WD	Part-time 4WD
ENGINE		YD25 Kai3	YD25 kai3	YD25	V9X	
		Manual	Manual	Auto		
TRANSMISSION		Manual	Mariuai	Manual	Auto	Auto
BRAKES SYSTEM						
Brakes system		2 circuits; Front & Rear distribution, Power assisted, ABS, EBD & BA & ESP		2 circuits; Front & Rear distribution, P	ower assisted, ABS, EBD & BA & ESP	
Size	Front	Vented Disc (320 x 28)	Vented Disc (320 x 28)	Vented Disc (320 x 28)	Vented Disc (320 x 28)	Vented Disc (320 x 28)
	Rear	Drum 295	Drum 295	Drum 295	Drum 295	Drum 295
STEERING						
Steering system		Rack & Pinion Power Assisted	Rack & Pinion Power Assisted	Rack & Pinion Power Assisted	Rack & Pinion Power Assisted	Rack & Pinion Power Assisted
Turning circle, wall to wall	m	13.8	13.8	13.8	13.8	13.8
Turning circle, kerb to kerb	m	13.3	13.3	13.3	13.3	13.3
Overall steering ratio		21,6	21.6	21.6	21.6	21,6
Linear steering ratio	mm/rev	44	44	44	44	44
Lock to Lock		3.8	3.8	3.8	3.8	3.8
SUSPENSION						
Front suspension		Double wishbone with coil over strut	Double wishbone with coil over strut	Double wishbone with coil over strut	Double wishbone with coil over strut	Double wishbone with coil over strut
Rear suspension		Rigid leaf spring	Rigid leaf spring	Rigid leaf spring	Rigid leaf spring	Rigid leaf spring
WHEELS & TYRES						
Wheel size	inches	17 x 7JJ	17 x 7JJ	17 x 7JJ	17 x 7JJ	18 x 7JJ
Tyre size		255/65 R17	255/65 R17	255/65 R17	255/65 R17	255/60 R18
OFF ROAD CAPABILITY (measured in running order weight condition		30	30	20	22	22
Approach angle Min Departure angle (Rr Bumper Step type)	Min °	24		30	30	30
Min Departure angle (Rr Bumper Step type)  Min Departure angle (Re Bumper Tube type)	0	24 26	24	24 26	24 26	24 26
	Min °	20	26			
Ramp over angle Maximum climbable gradient	Min	39	22 39	22	22	22 39
Maximum climbable gradient  Maximum lateral inclination		49.8		49.8	49.8	49.8
Minimum ground clearance (between axles)	mm	228	228	928	228	230
Maximum wading depth	mm	450	450	450	450	450
OTHER		450	400	450	450	450
Engine starter output	kw	2.2	2.2	2.2	2.2	2.2
Battery capacity	Ah	70		70	70	95
Clutch diameter (inner.outer)	mm	180 / 275	180 / 275	180 / 275		
Airbag size	Dr/As L	45/90	45/90	45/90	45/90	45 / 90
Number of master keys	DITTO   L	9	2	2	2	2
Fuel lid lock		Yes	Yes	Yes	Yes	Yes
Tyre speed limit (Std)		H (210km/h)	H (210km/h)	H (210km/h)	H (210km/h)	H (210 km/h)
Rear suspension size	mm	1400 x 60 x (2x9 + 2x15)	1400 x 60 x (2x9 + 2x15)	1400 x 60 x (2x9 + 2x15)	1400 x 60 x (2x9 + 2x15)	1400 x 60 x (2x8 + 1x9 + 1x18)
Under cover		Yes (Metal)	Yes (Metal)	Yes (Metal)	Yes (Metal)	Yes (Metal)
Side protection bars (Fr Door LH/RH) & (Rr Door LH/RH)		(1/1) & (1/1)	(1/1) & (1/1)	(1/1) & (1/1)	(1/1) & (1/1)	(1/1) & (1/1)
Frame cross members bars		( )()	7 (11.1)	7-10 (11.17)	, , , , , , , ,	

Contents | Exterior design | Interior design | Technology & Performance | Style & Accessories | Technical Specifications | Price List | Commitments |
Page 1 | Page 2 | Page 3 | Page 4 | Page 5







You care about your Nissan so Nissan will care for you.

That's why we'll make the following commitment:

YOU care about staying on the road when your Nissan is in for service or repair.

NISSAN will keep you mobile free of charge.

YOU care about quality enough to have your Nissan

NISSAN says thanks by giving you continuous Nissan

serviced at a Nissan dealership.

Roadside Assistance for free.

YOU

care about getting the best value for money when it comes to service and repair.

**NISSAN** will price match like for like competitor written

quotes within 10 miles of your local dealer.

YOU care about having your problems resolved

quickly.

**NISSAN** will propose how to resolve any problem

within two working days.

YOU care about getting the right Nissan model,

engine & gearbox to test drive.

NISSAN will guarantee that's what you'll get when

you pre-book your test drive either online or through our customer service centre.

For terms and conditions, please visit nissan.co.uk/care

INTRODUCING OUR **COMMITMENT TO** YOU

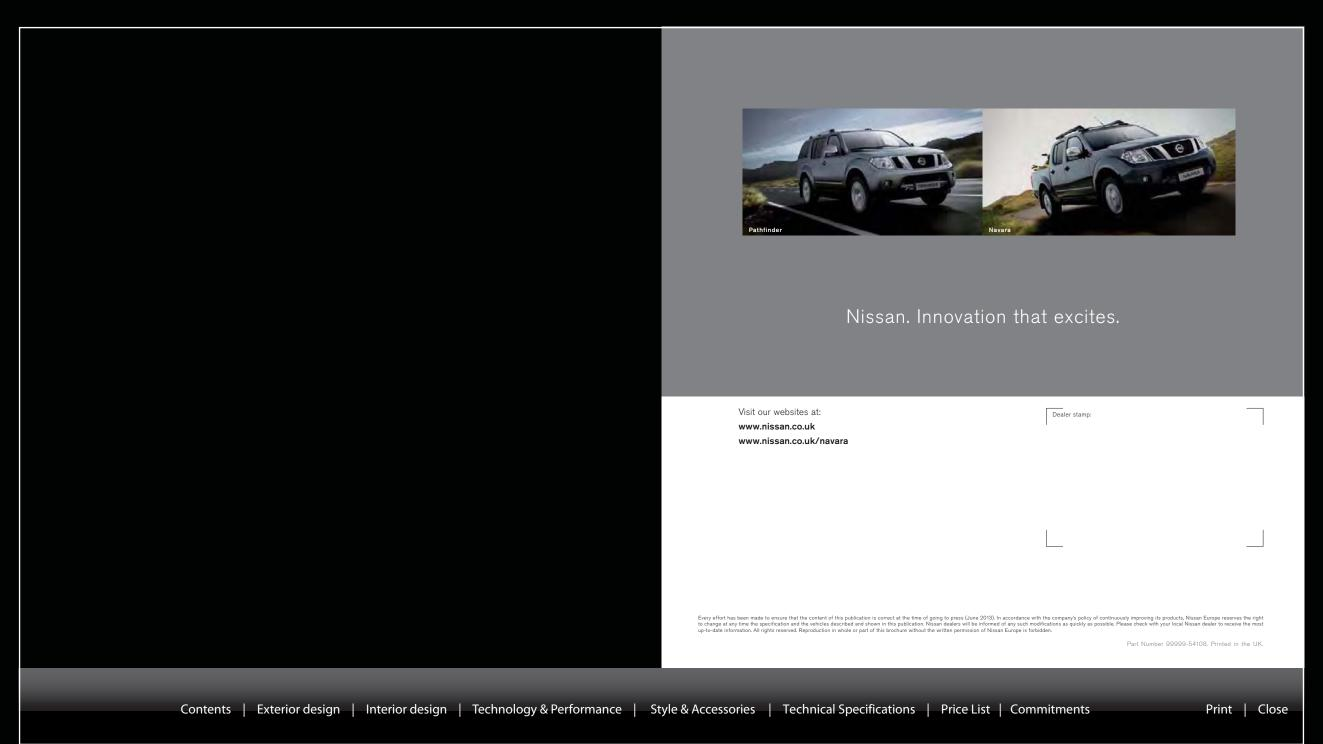
YOU + NISSAN

Contents | Exterior design | Interior design | Technology & Performance | Style & Accessories | Technical Specifications | Price List | Commitments

Page 1 | Page 2 | Page 3 | Page 4 | Page 5

















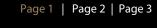
# NAVARA

Engine	Version	Body	Transmission	Basic Price	VAT	Total Retail Price	On The Road Price	CV OTR		
2.5 dCi 144PS	VISIA	Double Cab	6 manual	18,095.83	3,619.17	21,715.00	21,995.00	18,375.83		
	ACENTA		6 manual	18,512.50	3,702.50	22,215.00	22,495.00	18,792.50		
0.5.10:40000	TEKNA	Double Cab	6 manual	19,762.50	3,952.50	23,715.00	23,995.00	20,042.50		
2.5 dCi 190PS		TELENIA	TELANA		6 manual	22,345.83	4,469.17	26,815.00	27,095.00	22,625.83
		Double Cab	5 auto	23,808.33	4,761.67	28,570.00	28,850.00	24,088.33		
3.0 V6 dCi 231PS	OUTLAW V6		7 auto	30,716.67	6,143.33	36,860.00	37,140.00	30,996.67		

The Basic Delivered prices excludes VAT but includes delivery to the dealership and number plates. The Basic On The Road price excludes VAT but includes delivery to the dealership, number plates, 12 months Government Vehicle Excise Duty (£225 for Light Commercial Vehicles) and Government First Registration Fee of £55.

Contents | Exterior design | Interior design | Technology & Performance | Style & Accessories | Technical Specifications | Price List | Commitments | Print | Close

Navara Model and option prices | Further Information













# **NAVARA OPTIONS**

	VISIA	ACENTA	TEKNA	OUTLAW V6	Basic	VAT	Total
Metallic or pearlescent paint	0	0	0	0	412.50	82.50	495
External cab guard frame	0	0			162.50	32.50	195
Nissan Connect Premium (HDD sat nav, Nissan Music Box and rear parking camera)			0	•	1,375.00	275.00	1,650

Contents | Exterior design | Interior design | Technology & Performance | Style & Accessories | Technical Specifications | Price List | Commitments | Print | Close

Navara Model and option prices | Further Information

Page 1 | Page 2 | Page 3





VISIA	ACENTA	TEKNA	OUTLAW V6	Basic	VAT	Total
				1,999.99	400	2,399.99
				41.67	8.33	50
				1,849.99	370	2,219.99
				1,199.00	239.80	1,438.80
				250.00	50.00	300
				749.99	150	899.99
				313.33	62.67	376
				38.33	7.67	46
				276.67	55.33	332
				541.67	108.33	650
				590.00	118.00	708
				1,890.00	378.00	2,268
				2,000.00	400.00	2,400
				1,458.33	291.67	1,750
				1,883.33	322.67	2,206
				2,133.33	426.67	2,560
				300	60	360
				1,082.49	216.50	1,298.99
				VISIA ACENTA TEKNA V6	VISIA         ACENTA         TEKNA         V6         Basic	VISIA         ACENTA         TEKNA         V6         Basic         VAT

<sup>\*</sup> Not compatible with vehicles fitted with a guard frame, bed caps, bed railings or style bar

Contents | Exterior design | Interior design | Technology & Performance | Style & Accessories | Technical Specifications | Price List | Commitments | Print | Close

Navara Model and option prices | Further Information

Page 1 | Page 2 | Page 3





<sup>\*\*</sup> Price quoted for flanged towbar with single electrics

<sup>^</sup> Compatible with Armadillo Roll Top, additional canister lid required

<sup>^^</sup> Please check colour availability

<sup>\*</sup> Nissan care pack includes: Nissan branded toggle bag, large car wash sponge, wash 'N' wax sachet, screen bug shifter sponge, chamoix de-mister pad, screenwash sachet, pocket torch (including batteries)

Speak to your Nissan dealer for pricing and compatibility of accessories to specific Navara models and grades Dealer fit option prices include fitting but are only a guide. Please check with your local Nissan dealer for exact prices.

# **NISSAN CARE WARRANTY**

- Provides protection for up to 3 additional years on top of the New Vehicle Warranty.
- Available for vehicles under 3 years old/60,000 miles from point of purchase.

Model	Retail exc. VAT	Retail inc. VAT
NEW MICRA	£165.83	£199
NEW NOTE	£165.83	£199
JUKE / NEW JUKE	£190.51	£229
ALL NEW QASHQAI / JUKE NISMO	£215.64	£259
X-TRAIL / ALL NEW X-TRAIL	£469.29	£568
NAVARA	£569.59	\$688
PATHFINDER	£569.59	\$882
GT-R	£2,299.50	£2,758

Prices above are for an additional 1 Year Nissan Care Warranty on top of the standard new car warranty. The warranty expires either 4 years or 60,000 miles from the date of vehicle registration, whichever comes first. Further age/mileage options are available.





# **NISSAN INSURANCE**

Nissan Insurance has been designed to help Nissan drivers get the most from their cover, boasting the following benefits:

- Competitive premiums
- All repairs carried out within the Nissan Approved Repairer Network
- Only genuine Nissan replacement parts used
- The opportunity to use a courtesy car for the duration of any repairs, when you use an approved repairer (subject to availability)
- Convenient instalment plans, subject to status
- EU cover included
- 24-hour UK based claims helpline

## Call Nissan Insurance today on 0845 603 4394

Nissan Insurance is arranged and administered by Equity Insurance Brokers Limited, which is authorised and regulated by the Financial Conduct Authority. Registered Office: Library House, New Road, Brentwood, Essex CM14 4GD. Registered in England No. 258414. Nissan Motor (GB) Limited is authorised and regulated by the Financial Conduct Authority. All quotes are based on individual circumstances and are subject to insurer's underwriting criteria. Terms and conditions apply.





## **FURTHER INFORMATION**

On The Road Prices. On The Road Price includes 12 months Government Vehicle Excise Duty (VED) determined by CO<sub>2</sub> emissions figure and fuel type, \$55 Government First Registration Fee, number plates and delivery to the Nissan Dealership.

VED rates are determined by the vehicles CO<sub>2</sub> emissions figures and by the type of fuel used. The following table applies to all new car registrations:

VED Band	Α	В	С	D	E	F	G	Н	I	J	K	L	М
CO <sub>2</sub> Emissions Figure (g/km)*	up to 100g	101-110g	111-120g	121-130g	131-140g	141-150g	151-165g	166-175g	176-185g	186-200g	201-225g	226-255g	over 255g
Petrol Car	0.2	03	03	03	£130	£145	£180	£290	£345	£485	£635	£860	£1,090
Diesel Car	0.3	03	03	03	£130	£145	£180	£290	£345	£485	£635	£860	£1,090
Alternative Fuel Car	0.3	03	03	03	£115	£130	£165	£275	£325	£465	£610	£830	£1,055

<sup>\*</sup> g/km = grammes of CO, per kilometre travelled.

All Light Commercial Vehicles will have a standard VED rate of £225 per annum.

#### **VAT and VED**

VAT application is based on current HMRC guidelines, please check with HMRC for specific guidance for the vehicle you are purchasing. VED is determined by the DVLA, please check with the DVLA for specific guidance for the vehicle you are purchasing.

Optional equipment. This price list features a selection from the full range of optional equipment, be they standard, dealer fit or factory options.

For further information and details of the full range, please contact your local Authorised Nissan Dealer.

Nissan's commitment to you includes all of the following benefits – some of which may be the reasons why you chose your new Nissan in the first place:

Three-year/60,000 miles manufacturer's warranty – Nissan's comprehensive warranty provides cover for your new Nissan from defects in materials or workmanship. Your vehicle is covered in all European Countries where Authorised Nissan Dealers are located. If your vehicle becomes inoperative due to a warrantable defect a towing service, when necessary, to the Authorised Nissan Dealer is covered. If a warrantable defect abroad takes more than six hours to repair, the Touring Assistance Programme will pay for a hotel room or rental car up to a certain maximum. The paint warranty covers painted body parts (excluding the underbody) for three years regardless of mileage driven. For further details please contact your local Authorised Nissan Dealer.

**LEAF** – Nissan LEAF offers a 5-year / 60,000 mile warranty on all EV dedicated components, including the lithium-ion battery, and a 3-year / 60,000 mile warranty on standard components. The Nissan LEAF lithium-ion battery state of health guarantee protects against battery capacity loss (less than 9 bars out of 12) as shown on LEAF's capacity gauge for a period of 5 years / 60,000 miles. For LEAF flex customers, the battery state of health guarantee applies for the duration of the battery lease.

**NV200 Combi** - New Vehicle Warranty is issued by Nissan International SA is valid for 3 years from the warranty start date or 60,000 miles, whichever comes first. In addition, for each new NV200 Combi sold by an authorised UK Nissan dealer, Nissan Motor (GB) Limited (NMGB) will issue an extension to the New Vehicle Warranty. This warranty extension will cover your vehicle from 60,000 miles up to 100,000 miles or 3 years from the warranty start date, whichever comes first. Please note that audio and navigation units will not be covered by the warranty extension.

Contents | Exterior design | Interior design | Technology & Performance | Style & Accessories | Technical Specifications | Price List | Commitments | Print | Close

Navara Model and option prices | Further Information





# **FURTHER INFORMATION**

Nissan European Roadside Assistance is provided for the first 3 years of your vehicle's life.

Roadside, Recovery and At Home products are provided by RAC Motoring Services (Registered No. 1424399, Registered Office: 8 Surrey Street, Norwich, NR1 3NG). RAC Motoring Services (in respect of insurance mediation activities only) is authorised and regulated by the Financial Conduct Authority and within the jurisdiction of the Financial Ombudsman Service and Financial Services Compensation Scheme.

Onward Travel and European Cover are underwritten by RAC Insurance Limited (Registered No. 1424399, Registered Office: 8 Surrey Street, Norwich, NR1 3NG). RAC Insurance Limited is authorised and regulated by the Financial Conduct Authority and within the jurisdiction of the Financial Ombudsman Service and Financial Services Compensation Scheme.

Nissan EV Pan-European Roadside Assistance is provided by AXA for 3 years or 60,000 miles, whichever comes first.

For LEAF Flex (battery lease) customers, the Nissan EV Pan-European Roadside Assistance will cover you for the duration of your battery lease agreement should your Nissan EV run out of battery charge. For any other repair work, the basic warranty clause still applies.

Benefits and Services are provided by AXA Assistance. AXA Assistance is authorised and regulated by the Financial Conduct Authority (FCA).

FCA Register number 439069. AXA Assistance UK Limited (registration 2638890) 106 - 118 Station Road, Redhill Surrey RH1 1PR

**Peace of mind** – we always guarantee our workmanship, and all genuine Nissan replacement parts and accessories have a minimum of one year's warranty. Accessory prices are subject to change, please see your nearest dealership for the most up to date prices

Our technicians have been trained by Nissan to work on your vehicle and they are the Nissan specialists. They use the latest equipment to ensure your vehicle is given the best treatment. Accessory prices are subject to change, please see your nearest dealership for the most up to date prices.

**Recyclability** – we take all our environmental responsibilities very seriously - innovation today comes with a deep respect for the environment. Our engines are now much more unobtrusive and their emissions have been considerably reduced. All our vehicles are designed with recycling in mind.

**Nissan Finance** offers a wide range of flexible finance schemes to meet the needs of both our retail and business customers. Preferences, Hire Purchase, Nissan Contract Hire and Finance Lease, all offer the in-built flexibility to make the package tailor-made to meet your individual needs. We also provide added security to your finance agreement with a comprehensive range of payment protection plans. Ask your local Authorised Nissan Dealer for details.

**The Nissan Motability Programme** developed in association with the registered charity Motability enables those with difficulty getting around to obtain selected models on preferential terms.

All prices in this list are quoted in pounds sterling. Value Added Tax (VAT) has been calculated at 20%.

While all reasonable effort has been made to ensure the accuracy of the information provided, due to Nissan's policy of continuous product improvement, all particulars contained are subject to constant revision and Nissan reserves the right to change, alter or modify, among other things, specifications, colours and prices of models without notice at any time. Accordingly you should consult your local Authorised Nissan Dealer for the exact introduction dates of all models and for the most up-to-date information.

Images shown are for guidance purposes. In some instances photos are of non UK specification vehicles and do not represent a specific model, grade or offer.

Contents | Exterior design | Interior design | Technology & Performance | Style & Accessories | Technical Specifications | Price List | Commitments | Print | Close

Navara Model and option prices | Further Information







Nissan cares for you because you care about your Nissan. That's why we'll make the following commitment:

**YOU** care about staying on the road when your Nissan is in for service or repair.

**YOU** care about quality enough to have your Nissan serviced at a Nissan dealership.

**YOU** care about getting the best value for money when it comes to service and repair.

**YOU** care about having your problems resolved quickly.

**YOU** care about getting the right Nissan model, engine & gearbox to test drive.

**NISSAN** will keep you mobile free of charge.

**NISSAN** says thanks by giving you continuous Nissan roadside assistance for free.

**NISSAN** will price match like for like competitor written quotes within 10 miles of your local dealer.

**NISSAN** will propose how to resolve any problem within 2 working days.

**NISSAN** will guarantee that's what you'll get when you pre-book your test drive either online or through our customer service centre.

CARE

You care about the car you drive. So do we. That's why we're making a commitment to providing the best customer service in the market.

Find out more nissan.co.uk/care

# CARE-EV

For terms and conditions, please visit nissan.co.uk/care-ev


**YOU** care about doing extra-long journeys in your car

**YOU** care about making the right decision when purchasing the Nissan I FAF

**YOU** care about having a functional battery

YOU care about always being mobile

**YOU** care about being able to charge your car quickly on your journey



**NISSAN** will lend you a petrol or diesel engine Nissan free of charge for up to 14 days every year while we develop a UK-wide rapid charging network for you

**NISSAN** will give you peace of mind by letting you test drive the LEAF for 24 hours

**NISSAN** will replace any part of the battery that causes a capacity loss of below 9 bars (out of 12) free of charge

**NISSAN** will be there to help with Nissan EV Pan-European Roadside Assistance in the unlikely event that you become stranded

**NISSAN** will let you rapid-charge your car at participating dealerships and Motorway Services free of charge







## NISSAN MOTOR (GB) LIMITED

The Rivers Office Park

Denham Way

Maple Cross

Rickmansworth

Hertfordshire

WD3 9YS

Visit our website at: www.nissan.co.uk



Part Number: 99999-54151

Prices effective from 1st July 2014 unless otherwise stated

Dealer stamp:

Contents | Exterior design | Interior design | Technology & Performance | Style & Accessories | Technical Specifications | Price List | Commitments



