

Demountables husky

The rugged versatile motorhome



The base vehicles

The base vehicles we offer for the Husky demountable range are comfortable pickups with car-like seating and interiors, and powerful engines to ensure fast and fun travelling. Despite the comfort, they are in fact small trucks with high load capacity, so will drive well with the Husky cabin on the back. Husky cabins can be built for other pickups as well as those described here, but please note that not all are suitable because of different permissible loadings.

Between driver and habitation cabins there can be an optional hatch or passage to move between vehicle and cabin. The size of the passageway is dependent on the base vehicle type and the cabin model. The cabin can be secured with an insulated panel fixed inside the cabin.




Contents

















We reserve the right to alter design and specification at any time without notice. Some photographs show optional accessories, please note the standard specification. All props are for photographic purposes only and are not included in the specification. Weights and measures given are correct at the time of going to press. Variations up to 5% are possible and permissible.

The Demountable System



Enjoy the freedom of driving around without the habitation cabin! Keep the perfect overnight spot reserved by safely leaving the habitation cabin and going off on your excursions with the pickup alone. Use the pickup as a second car at home, with or without a hard or soft-top as a transport vehicle. The bimobil demountable system makes the vehicle incredibly versatile: change it quickly and use it as a motorhome, a car or a van as and when you like.

Bimobil cabins are mounted directly onto the chassis instead of slotting into the load-bed, giving you:

- Utilisation of the full cabin width at floor level.
 More living space, more storage space, and access from the sides both for the storage lockers and for the entrance door, which allows the popular rear opening tailgate (see picture page 10 optional on layouts with the rear seating group).
- The possibility of putting a hatch or passage between the driver cab and the living area, which would otherwise be blocked by the loadbed wall.
- Easier mounting and demounting of the cabin, because the vehicle does not have to be centred and straightened perfectly to slide the cabin between the pickup load-bed walls.

- Much lower centre of gravity and therefore much better road holding characteristics provides a smoother ride, because the heavier equipment such as water tanks, gas bottles, refrigerator and cargo are placed at chassis level and not above the load-bed side walls.
- Safe and rigid fixing of the cabin to the vehicle chassis, provides excellent road holding and handling.
- Not having the load-bed weight with the habitation cabin gives you a higher payload.





The original vehicle load-bed is removed from the pickup, but can be fitted with a demountable frame, so that the motorhome can be converted back to a fully-fledged pickup at any time. A small crane (available as an accessory) can be used to facilitate mounting and demounting the load-bed. Hard or soft tops fitted to the load-bed do not normally have to be removed when mounting or demounting.

Mounting and demounting the cabin can be done easily even by one person alone. A team of two will take 15-20 minutes and with practice this can be achieved in around 10 minutes! To demount, just undo the four bolts that hold the cabin onto the chassis, unplug the electrical hook-up and raise the cabin by

winding down the integral jacks on each corner of the cabin until the vehicle can be driven out from underneath. The habitation cabin can then be lowered to a comfortable height for habitation. The jacks are sturdy and maintenance-free, and the cabin is designed to be lived in while standing on the jacks. Remounting the cabin is the same in reverse order. The self-centring rail system on the demountable frame means that the vehicle does not have to be manoeuvred into position too precisely for correct alignment of the fixing bolts.

The open chassis contains moving parts and would be dangerous if left exposed, so the Bimobil demountable chassis is fitted with an aluminium flat bed with lights and number plate mounting so that the vehicle can be used on the road legally without the cabin or the vehicle load-bed fitted. The demountable system can also be fitted to other types of body than the load-bed, converting the pickup to a specialised work/trade vehicle if desired.













The Husky 220 is designed specifically for the VW Amarok pickup. Fitted with the optional 4-motion four-wheel drive, the Amarok makes a vehicle capable of mastering bad surfaces while being a smooth and comfortable ride on normal roads. The double cab has comfortable seats with plenty of leg and head room. The engine is economical and very quiet in the cab.

Bimobil demountable cabins, whilst being very strong, are built using modern, light-weight materials so are low weight overall providing maximum payload. Solid wood furniture and contemporary upholstery designs give the interior that trademark Bimobil quality finish. The Husky 220 is available in layout 3, or 2L on special request.





Small & smart

Base vehicle		Volkswage Double							
Engine Capacity	TDI:	2,01	TDI:	2,01					
Engine Power		/140 Hp		/179 Hp					
Wheel Base		3095	mm						
Turning Circle		12,9	5 m						
Fuel Tank Capacity		80)						
Seats in Driver Cab		5	i						
Overall Length with flat bed / load bed		5250 / 5	350 mm						
Mass of vehicle with habitation cabin		Layou	ıt 2L		Layout 3				
and demountable equipment	103	KW	132	KW	103	KW	132	KW	
Max.Techn.Perm.Laden Mass without/with MTPLM increase	3040 kg	3500 kg	3040 kg	3500 kg	3040 kg	3500 kg	3040 kg	3500 kg	
Mass in Running Order*	2800 kg	2810 kg	2820 kg	2830 kg	2770 kg	2780 kg	2790 kg	2800 kg	
Max. User Payload	240 kg	690 kg	220 kg	670 kg	270 kg	720 kg	250 kg	700 kg	
Max. Designated Seats	3	4	2	4	3	4	3	4	
Payload increase 60kg for fixed installation	320 kg	780 kg	280 kg	740 kg	340 kg	800 kg	300 kg	760 kg	
Max. towing load with extended tow hook option		on red	quest			on re	quest		
Permitted Roof Load		75	kg			75	kg		
Equipment		Layou	ıt 2L			Layo	ut 3		
Windows		5				4			
Skylights		2				2			
External Lockers		1	-			1	L		
Fresh Water		501	Tank		80 I Tank				
Waste Water (insulated)		60 1			60 I Tank				
Gas Bottles		2 x 5	5 kg		2 x 5 kg				
Gas Regulator	C	aravan Regu		b	Caravan Regulator 30 mb				
Heater		Truma C	ombi 4		Truma Combi 4				
Boiler		10 I inte	-			10 I inte	-		
Refrigerator		Absorber w.		•	60		. Freezer Cor	np.	
WC	(Cassette C2		l		Cassette C			
Resolux-Lamps	3					3			
LED Spots		4				4			
Porch Light		1				1			
12V-Socket	2 1								
Auxiliary Battery		, ,					5 Ah (100h) Tremat		
Battery Isolator		Tren	nat			Irer	nat		
220V-CEE External Socket option		1					L		
220V-Socket (Schuko) option		1			1				
Breaker option		Netzmatic			Netzmatic with CLD				
Battery Charger option		IUoU	15A			IUoU	15A		
Habitation Cabin Internal Measurements									
Internal Length		3850) mm		
Floor Length (without Luton)		2250			2200 mm				
Internal Width		2060			2060 mm				
Standing Room max/min	1930 mm 1930 mm								
Bed Dimensions									
Luton		1600 x 2			1600 x 2060 mm				
Seating Group converted	520/800 x 2020 mm				1030 x 2020 mm				
Luton Internal Height above mattress max.	680 mm 680 mm								
External Dimensions									
Overall Vehicle Length		5980) mm		
Length of Demounted Cabin		4960			3910 mm				
Width		2180) mm		
Overall Height		2960	mm			2960) mm		
Height of Habitation Cabin on Jacks min		2670	mm			2670) mm		





^{*} Including driver, full fuel tank, water tank 90%, boiler full of water, cable drum.
Please note that extra equipment reduces the payload! For the weights of extra equipment please see the price list.



The Husky 230 is a fully-fledged motorhome built onto a Nissan Navara double-cab pickup. The Nissan seats four to five people comfortably, so when fitted with the Bimobil interchangeable demounting system, can be used at home as a five-seater car or on holiday as a family run-around, while leaving the cabin demounted at the overnight site.

The Nissan Navara is well-equipped with a spacious cab and selectable AWD, which will enable you to drive to more inaccessible locations. The high load capacity makes it ideal as a small family campervan.

The habitation cabin has an excellent large king-size bed at 160 cm wide in the Luton, whilst having an additional seating group that converts to a bed. The clever layouts available make for comfortable living for up to four persons, including a shower/wc and fully equipped kitchen.





Get away from it all!

Base vehicle	Nissan Navar	a Double Cab			
Engine Capacity	TD 2,5 I	V6 3,0 I			
Engine Power	140 KW/ 190 Hp	170 KW/ 231 Hp			
Wheel Base	3200	•			
Turning Circle	13,	3 m			
Fuel Tank Capacity	80) I			
Seats in Driver Cab	5	5			
Overall Length with flat bed / load bed	5150 / 5	450 mm			
Mass of vehicle with habitation cabin	Layo	ut 2L	Layout 3		
and demountable equipment	TD 2,5 I	V6 3,0 I	TD 2,5 I	V6 3,0 I	
Max.Techn.Perm.Laden Mass without/with MTPLM increase	3500 kg	3500 kg	3500 kg	3500 kg	
Mass in Running Order*	2885 kg	3035 kg	2920 kg	3070 kg	
Max. User Payload	615 kg	465 kg	580 kg	430 kg	
Max. Designated Seats	4	4	4	4	
Payload increase 60kg for fixed installation	675 kg	525 kg	640 kg	490 kg	
Max. towing load with extended tow hook option	max. 1	500 kg			
Permitted Roof Load	75	Ü			
Equipment	Layo		Layo		
Windows	5		2	-	
Skylights	2		2		
External Lockers	1		1		
Fresh Water	50 1		601		
Waste Water (insulated)	60 1		60 I Tank		
Gas Bottles	2 x	-	2 x 5kg		
Gas Regulator	Caravan Reg		Caravan Regulator 30 mb		
Heater	Truma Combi 4		Truma C		
Boiler	10 l inte	Ü	10 l inte	-	
Refrigerator WC	60 I Absorber w Cassette C2	•	60 I Absorber w Cassette C2	•	
Resolux-Lamps	3	3	3	3	
LED Spots	3	3	3	3	
Porch Light	1	L	1	L	
12V-Socket	1	L	1	L	
Auxiliary Battery	Gel 65 A	h (100h)	Gel 65 A	h (100h)	
Battery Isolator	Tre	nat	Trer	nat	
220V-CEE External Socket option	1		1	L	
220V-Socket (Schuko) option	1		1		
Breaker option	Netzmatio		Netzmatio		
Battery Charger option	IUoU 15A		IUoU	15A	
Habitation Cabin Internal Measurements					
Internal Length	3910		3910 mm		
Floor Length (without Luton)	2300		2300 mm		
Internal Width	2060		2060 mm		
Standing Room max/min	1930	mm	1930) mm	
Bed Dimensions	1600 0	000 mm	1600 0	000 mm	
Luton Seating Group converted	1600 x 2		1600 x 2000 mm 1130 x 2020 mm		
Luton Internal Height above	570/860 x	2020 111111			
mattress max.	790	mm	800	mm	
External Dimensions Overall Vehicle Length	- 6400	l mm	6400	1 mm	
Overall Vehicle Length	6100		6100		
Length of Demounted Cabin	4020) mm	
Width	2190) mm	
Overall Height	2950	HIII	2950	111111	
Height of Habitation Cabin on Jacks min	2670	mm	2670) mm	





^{*} Including driver, full fuel tank, water tank 90%, boiler full of water, cable drum.
Please note that extra equipment reduces the payload! For the weights of extra equipment please see the price list.



The comfortable Husky 235 habitation cabin is designed for the extremely rugged Land Rover Defender 130 Crew Cab. This awesome combination will take you almost anywhere, and when the route gets too rough, you can always demount the habitation cabin and stretch the Defender's off-road capabilities even further as you explore the most remote places. The Land Rover's powerful engine, good loading, permanent AWD and legendary off-road characteristics make it an ideal vehicle for a Husky.

The Husky 235 available in layouts 2L and 3 (as described in pages 18-20), will provide accommodation for up to 4 people. Also available to fit onto a Defender 130 Single Cab.





Way off the beaten track.

Base vehicle	Land Rover Defender 130 Crew Cab		
Engine Capacity	TD 2,4 I		
Engine Power	90 KW/122 Hp		
Wheel Base	3225 mm		
Turning Circle	15,1 m		
Fuel Tank Capacity	75 I		
Seats in Driver Cab	5		
Overall Length with flat bed / load bed	5150 / 5250 mm		
Mass of vehicle with habitation cabin	Layout 2L	Layout 3	
and demountable equipment			
Max.Techn.Perm.Laden Mass			
without/with MTPLM increase	3380 kg 2970 kg	3380 kg 2960 kg	
Mass in Running Order*	-	-	
Max. User Payload	410 kg 3	420 kg 4	
Max. Designated Seats	3	4	
Payload increase 60kg for fixed installation	470 kg	480 kg	
Max. towing load with extended tow hook option	max. 1500 kg		
Permitted Roof Load	75 kg		
Equipment	Layout 2L	Layout 3	
Windows	5	4	
Skylights	2	2	
External Lockers	1	1	
Fresh Water	50 l Tank	60 l Tank	
Waste Water (insulated)	60 l Tank	60 I Tank	
Gas Bottles	2 x 5 kg	2 x 5 kg	
Gas Regulator	Caravan Regulator 30 mb	Caravan Regulator 30 mb	
Heater	Truma Combi 4	Truma Combi 4	
Boiler	10 I intergrated	10 I intergrated	
Refrigerator WC	60 Absorber w. Freezer Comp Cassette C263CS/17.5	. 60 I Absorber w. Freezer Comp. Cassette C263CS/17.5 I	
Resolux-Lamps	3	3	
LED Spots	4	3	
Porch Light	1	1	
12V-Socket	1	1	
Auxiliary Battery	Gel 65 Ah (100h)	Gel 65 Ah (100h)	
Battery Isolator	Tremat	Tremat	
220V-CEE External Socket option	1	1	
220V-Socket (Schuko) option	1	1	
Breaker option	Netzmatic with CLD	Netzmatic with CLD	
Battery Charger option	IUoU 15A	IUoU 15A	
Habitation Cabin Internal Measurements			
Internal Length	4115 mm	3930 mm	
Floor Length (without Luton)	2420 mm	2300 mm	
Internal Width	2000 mm	2000 mm	
Standing Room max/min	1940 mm	1900 mm	
Bed Dimensions			
Luton	1640 x 2000 mm	1600 x 2000 mm	
Seating Group converted	690/980 x 1960 mm	1130 x 1960 mm	
Luton Internal Height above mattress max.	620 mm	580 mm	
External Dimensions			
Overall Vehicle Length	5750 mm	5780 mm	
Length of Demounted Cabin	4225 mm	4040 mm	
Width	2130 mm	2130 mm	
Overall Height	2950 mm	2910 mm	
Height of Habitation Cabin on Jacks min	2620 mm	2680 mm	
חווו שלאס וווווו			





^{*} Including driver, full fuel tank, water tank 90%, boiler full of water, cable drum.

Please note that extra equipment reduces the payload! For the weights of extra equipment please see the price list.



The Husky 240 is built for the Nissan Navara King Cab (one-and-a-half). The 2 + 2 seating arrangement in the vehicle has emergency seating (with seat belts) for the two passengers in the rear, but has the advantage, that when only two people are travelling, the extra space in the cab is particularly useful for luggage or taking the dog with you. And you can still take two extra passengers with you on short trips.

The Nissan's selectable AWD and powerful engine options will take you and your Husky to the remotest of places. The extra length of the load-bed gained with the shorter rear seats in the vehicle increases the overall space in the Husky habitation cabin. As with all Huskys the excellent insulation make it cool to live in in summer and warm in winter, and of course as ever, the Nissan can be used without the Habitation Cabin for excursions during your journey and at home. The ideal Husky demountable for two people who enjoy the extra comfort and benefit from the extra living space.





Room for freedom

Base vehicle	Nissan Nava	ra King Cab			
Engine Capacity	TD 2	,5 I			
Engine Power	140 KW/	190 Hp			
Wheel Base	3200	mm			
Turning Circle	13,8	3 m			
Fuel Tank Capacity	80	1			
Seats in Driver Cab	2 + 2 N	otsitze			
Overall Length with flat bed / load bed	5150 / 5350 mm				
Mass of vehicle with habitation cabin	Layout 2L		Layo	out 3	
and demountable equipment					
Max.Techn.Perm.Laden Mass without/with MTPLM increase	3110 kg	3500 kg	3110 kg	3500 kg	
Mass in Running Order*	2825 kg	2845 kg	2815 kg	2835 kg	
Max. User Payload	285 kg	655 kg	295 kg	665 kg	
Max. Designated Seats	3	3	4	4	
Payload increase 60kg for fixed installation	345 kg	715 kg	355 kg	725 kg	
Max. towing load with extended tow hook option	max. 1	500 kg			
Permitted Roof Load	75	kg			
Equipment	Layou	ıt 2L	Layo	out 3	
Windows	5		4	1	
Skylights	2		2		
External Lockers	1			L	
Fresh Water	5011		601		
Waste Water (insulated)	6017		601		
Gas Bottles	2 x 5	-	2 x	-	
Gas Regulator	Caravan Regu		Caravan Reg		
Heater	Truma C		Truma C		
Boiler	10 I intergrated		10 l inte	_	
Refrigerator		•	. 60 I Absorber w	•	
WC	Cassette C2		Cassette C2		
Resolux-Lamps	3		3		
LED Spots	4		3		
Porch Light	1			L	
12V-Socket	2		_	L (400L)	
Auxiliary Battery	Gel 65 Al		Gel 65 A	, ,	
Battery Isolator 220V-CEE External	Tremat 1		Trer	nat L	
Socket option	1			1	
220V-Socket (Schuko) option Breaker option	1 Netzmatic		Netzmatio	L with CLD	
Battery Charger option	Netzmatic		Netzmatic		
Habitation Cabin Internal					
Measurements Internal Length	Layo ı 4010		Layo 3860		
Floor Length (without Luton)	2500) mm	
Internal Width	2060) mm	
Standing Room max/min	1930				
Bed Dimensions	1930		1930 mm		
Luton	1500 x 2	060 mm	1500 x 2	060 mm	
Seating Group converted			1500 x 2060 mm 1130 x 2020 mm		
Luton Internal Height above mattress max.	770/1055 x 2020 mm 810 mm		810 mm		
External Dimensions					
Overall Vehicle Length	5900	mm	5750) mm	
Length of Demounted Cabin	4120) mm	
Width	2190) mm	
Overall Height	2950) mm	
Height of Habitation Cabin					
on Jacks min	2670	IIIM	26/0) mm	





^{*} Including driver, full fuel tank, water tank 90%, boiler full of water, cable drum.

Please note that extra equipment reduces the payload! For the weights of extra equipment please see the price list.



The overhang of Husky demountables is limited, reducing the theoretically possible maximum living area in favour of road-handling and off-road characteristics. The length of the cabin can be a compromise on the double-cab bases, where the rear axle often starts where the cab finishes. The Dutch company Veth offers a fully VW-approved chassis extension for the Volkswagen Amarok. The longer wheelbase means that the habitation cabin can be made longer and more spacious while actually reducing the overhang. The weight distribution on the axles is improved, and the vehicle handles very well both on and off road.

The 2L layout on the Husky 258 will seat four persons at the rear seating group.





Family fit

Base vehicle	Volkswage Double				
Engine Capacity	TDI 2	2,0 1	TDI	2,0	
Engine Power	103 KW/	140 Hp	132 KW	/179 Hp	
Wheel Base		340	5 mm		
Turning Circle		13	,9 m		
Fuel Tank Capacity		8	01		
Seats in Driver Cab			5		
Overall Length with flat bed / load bed		5560/	5660 mm		
Mass of vehicle with habitation cabin	Layout 2L		-	out 3	
and demountable equipment	103 KW	132 KW	103 KW	132 KW	
Max.Techn.Perm.Laden Mass without/with MTPLM increase	3500 kg	3500 kg	3500 kg	3500 kg	
Mass in Running Order*	2935 kg	2955 kg	2905 kg	2925 kg	
Max. User Payload	565 kg	545 kg	595 kg	575 kg	
Max. Designated Seats	4	4	4	4	
Payload increase 60kg for fixed installation	645 kg	605 kg	635 kg	595 kg	
Max. towing load with extended tow hook option		max.	1500 kg		
Permitted Roof Load		75	i kg		
Equipment	Layou	t 2L	Layo	out 3	
Windows	5			4	
Skylights	2	2		2	
External Lockers	1			1	
Fresh Water	50 l Tank		60 I	Tank	
Waste Water (insulated)	60 l Tank		60 I	Tank	
Gas Bottles	2 x 5kg		2 x	5kg	
Gas Regulator	Caravan Regulator 30 mb		Caravan Reg	ulator 30 mb	
Heater	Truma Combi 4		Truma	Combi 4	
Boiler	10 l inte	rgrated	10 l inte	ergrated	
Refrigerator	60 I Absorber w.	Freezer Comp.	60 I Absorber w	. Freezer Comp.	
WC	Cassette C26	63CS/17.5 I	Cassette C2	63CS/17.5 I	
Resolux-Lamps	3			3	
LED Spots	4			3	
Porch Light	1			1	
12V-Socket	2			1	
Auxiliary Battery	Gel 65 Ah	n (100h)	Gel 65 A	h (100h)	
Battery Isolator	Tren	nat	Tre	mat	
220V-CEE External Socket option	1		:	1	
220V-Socket (Schuko) option	1			1	
Breaker option	Netzmatic			with CLD	
Battery Charger option	IUoU	15A	IUoL	15A	
Habitation Cabin Internal Measurements	Layou			out 3	
Internal Length	4100) mm	
Floor Length (without Luton)	2500			O mm	
Internal Width	2060		2060 mm		
Standing Room max/min	1930	mm	1930) mm	
Bed Dimensions					
Luton	1600 x 20		1600 x 2060 mm		
Seating Group converted	770/1050 x	2020 mm	1270 x 2	2020 mm	
Luton Internal Height above mattress max.	700	mm	700	mm	
External Dimensions					
Overall Vehicle Length	6230	mm	6230) mm	
Length of Demounted Cabin	4210	mm	4210) mm	
Width	2180	mm	2180) mm	
Overall Height	2960	mm	2960) mm	
Height of Habitation Cabin on Jacks min	2670	mm	2670) mm	





^{*} Including driver, full fuel tank, water tank 90%, boiler full of water, cable drum.

Please note that extra equipment reduces the payload! For the weights of extra equipment please see the price list.



The VW Amarok Single Cab is the ideal two person vehicle, providing spacious accommodation in the Husky 270 habitation cabin. Two engine sizes are available, a fuel-saving 90 kW (122 Hp) and a powerful 132kW (180 Hp) version.

The Amarok offers a very smooth ride, and can be fitted with selectable 4-wheel drive. It is designed as a true pickup with impressive capabilities on all sorts of road. The extra-long load-bed on the Amarok single cab is perfectly suited to the Husky 270 layout options.

The Husky 270 can be built as a demountable or fixed and is a very versatile vehicle for two, a fun campervan, which is also suitable for more adventurous and extended overland travel.

The Bimobil Layout 4 was developed specially for this long Husky, to provide maximum living space for two persons. The rear seating area is comfortable for two people, and can be extended on request with a folding extension next to the door, to accommodate any guests when required. With the optional Bimobil tailgate you have the flexibility of enjoying the outdoors while sitting in the comfort of the vehicle.

The bathroom is very spacious, incorporating a shower, washbasin and wc. The kitchen is fitted with a two-burner hob and separate stainless steel sink, still having plenty of work surface available. The refrigerator with freezer compartment in this layout has a huge 95 litre capacity.





Loads of room for two

Base vehicle

Seating Group converted

mattress max. **External Dimensions**Overall Vehicle Length

Overall Height

on Jacks min

Width

Luton Internal Height above

Length of Demounted Cabin

Height of Habitation Cabin

Engine Capacity	TDI 2,0 I TD		1 2,0 1						
Engine Power	90 KW/122 Hp 132 K			W/179 Hp					
Wheel Base	3095 mm								
Turning Circle	12,95 m								
Fuel Tank Capacity		80 I							
Seats in Driver Cab			2						
Overall Length with flat bed / load bed		5150 / 5220 mm							
Mass of vehicle with		Las	t 2			Lou	out 4		
habitation cabin		Lay	out 3			Lay	out 4		
and demountable equipment	TDI 90KW TDI 1			.32KW	TDI 9	OKW	TDI 1	L32KW	
Max.Techn.Perm.Laden Mass without/with MTPLM increase	3040 kg	3500 kg	3040 kg	3500 kg	3040 kg	3500 kg	3040 kg	3500 kg	
Mass in Running Order*	2705 kg	2715 kg	2725 kg	2735 kg	2745 kg	2755 kg	2765 kg	2775 kg	
Max. User Payload	335 kg	785 kg	315 kg	765 kg	295 kg	745 kg	275 kg	725 kg	
Max. Designated Seats	2	2	2	2	2	2	2	2	
Payload increase 60kg for fixed installation	395 kg	845 kg	375 kg	825 kg	300 kg	750 kg	280 kg	730 kg	
Max. towing load with extended tow hook option				max.	1500 kg				
Permitted Roof Load				7	5 kg				
Equipment		Layout 3		Lay	out 4				
Windows		4			6				
Skylights		2		2					
External Lockers		1		2					
Fresh Water		60 I Tank		60 I Tank					
Waste Water (insulated)	60 l Tank			60	60 I Tank				
Gas Bottles	2 x 5 kg			2 x	2 x 5 kg				
Gas Regulator	Caravan Regulator 30 mb			Caravan Re	gulator 30 n	nb			
Heater	Truma Combi 4			Truma	uma Combi 4				
Boiler	10 I intergrated			10 l in	10 I intergrated				
Refrigerator	60 I Absorber w. Freezer Comp. 9			5 I Absorber	w. Freezer C	omp.			
WC	Cassette C403L/19 I			Cassette C	263CS/17.5	1			
Resolux-Lamps	3				3				
LED Spots	4				4				
Porch Light	0				0				
12V-Socket		1			3				
Auxiliary Battery	Gel	65 Ah (100	h)	Gel 65 Ah (100h)					
Battery Isolator		Tremat		Tre	emat				
220V-CEE External Socket option		1			1				
220V-Socket (Schuko) option		1		2					
Breaker option	Netzmatic with CLD			Netzmatic with CLD					
Battery Charger option	IUoU 15A			IUo	U 15A				
Habitation Cabin Internal Measurements									
Internal Length	4220 mm			4220 mm					
Floor Length (without Luton)	2620 mm			2620 mm					
Internal Width		2060 mm		206	60 mm				
Standing Room max/min	1930 mm			193	30 mm				
Bed Dimensions									
Luton	160	00 x 2060 m	ım	1600 x	2060 mm				
	1000 × 2000 mm								

650/780 x 2020 mm

720 mm

5650 mm

4330 mm

2170 mm

2960 mm

2670 mm

Volkswagen Amarok Single Cab





1450 x 2020 mm

720 mm

5650 mm

4330 mm

2170 mm


2960 mm

2670 mm

^{*} Including driver, full fuel tank, water tank 90%, boiler full of water, cable drum.

Please note that extra equipment reduces the payload! For the weights of extra equipment please see the price list.

Interiors



Husky cabins are fitted with light-coloured solid wood furniture which is particularly robust. The fresh colours of the upholstery and curtains combined with the light wood make the Bimobil demountable cabins bright and spacious inside.

Huskys are available in a number of different layouts:

Layout 2L, is a spacious layout with a rear seating group which gives you a fabulous view to three sides. This layout is ideal for two people, with the possibility of a third, and is fitted with fully equipped kitchen, shower/wc and generous storage, with the option of a rear tailgate.

Layout 3, available on all Husky models, has a fully equipped kitchen, shower/wc, generous storage space, and can seat and sleep up to four people.

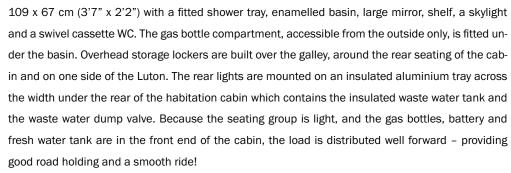
Layout 4, is designed for two travellers, with a smaller seating group at the rear, but larger kitchen, larger washroom and plenty of additional storage space. Layout 4 is designed for the Husky 270. Whichever Husky demountable you choose, you will get the same excellent quality workmanship and full cabin winterisation as standard.

You will find a complete description of the layouts on the following pages. Please note that the cabin dimensions vary according to the model and the vehicle the cabin is to be placed on, so the cabin dimensions e.g. Luton depth, floor length and width, etc. will vary. For the actual dimensions please see the technical specification tables for each individual model.


Layout 2L

A seating group in the rear of the vehicle gives you a panoramic view in three directions, and can be fitted with a large tailgate to give you an outdoor feeling even sitting in the cabin. The seating group is asymmetrical, but can be fitted with an extension on one side to widen the narrower seat. The table drops down in the middle, to make a third berth. The seating group is built onto a raised floor area which forms a large storage area across the full cabin width, accessible from outside and inside. The left hand bench houses the technical equipment.

A wall with an integral spice rack separates the galley from the seating group. The kitchen is fitted with a Formica or Corian (optional upgrade) worktop, stainless steel hob/sink combination with smoked glass lid, fold-away mixer chrome tap, 60 I refrigerator, cutlery drawer and useful cupboard space. A wardrobe with excellent hanging space and one shelf is next to the galley, adjacent is a small step which is used to access the large Luton bed. On the opposite side of the cabin the main door with its inner recess step and external electrical step is placed next to the seating group, followed by the bathroom. The bathroom is









Layout 3

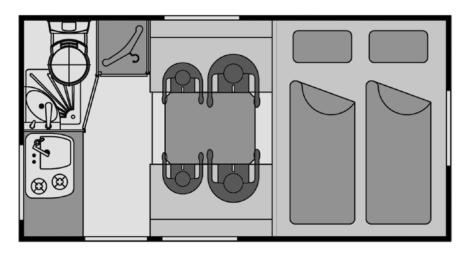


On your left as you enter the Husky cabin, set against the rear wall, is the galley, fitted with a Formica worktop (Corian worksurface with Luminum panel optional upgrade), stainless steel hob/sink combination with smoked glass lid, fold-away chrome mixer tap, 60 I refrigerator, cutlery drawer and extra storage space. Adjacent, in the other rear corner, is the $100 \times 67 \text{ cm}$ (3'3" x 2'2") corner bathroom with fitted shower tray, fold-away corner basin, swivel cassette WC, large mirror, shelf and a skylight in the roof.

A 120 cm high wardrobe with an additional shelf is located next to the bathroom. The lower portion of the wardrobe holds the electrical equipment. The large seating group is situated in the front of the lower part of the cabin, directly adjacent to the Luton. The seating group is on a 23 cm hollow pedestal, which can be accessed for storage. One of the benches is used to hold technical cabin equipment, the other is open so the storage area here is 58 cm high. The storage can also be accessed from the outside of the cabin, some of the storage is full cabin width.

The seating group table can be lowered quickly, and the seating group converted to a comfortable double bed. The huge Luton bed above is spacious (around 80 – 90 cm high depending on the base vehicle model) and its base is insulated and heated. Overhead lockers are fitted above both seats and the kitchen. The waste water tank and dump valve are fitted into an insulated and heated aluminium tray below the rear of the vehicle, so the valve is kept clean and will not freeze.





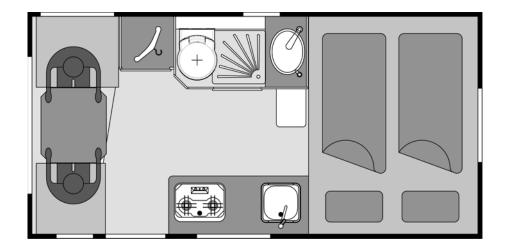
Layout 4

The seating group is at the rear of the vehicle and sits two people comfortably. An extension can be mounted on the right-hand bench to increase the seating area if required. The table can be lowered to convert the seating group to an additional bed. The seats are mounted on a raised platform, under which there is lots of storage space across the whole width of the cabin, accessible from the outside on both sides and through the right hand bench. The other bench contains the technical equipment. A floor-to-ceiling wardrobe is fitted next to the left hand seat, with a shelf and hanging space. The floor of the wardrobe is used to house the power supply. The large washroom with shower tray, enamelled basin, large mirror, shelves, rooflight and swivel WC fits in between the wardrobe and the Luton bed. The external gas locker is hidden in the washroom cupboard.

The good-sized kitchen with two-burner hob and separate stainless steel sink is on your right as you enter the cabin, opposite the bathroom. It has a cutlery drawer and two spacious cupboards, large 95I refrigerator and, of course, a spice rack. The fresh water tank is hidden in the floor of the kitchen. The Luton bed is

accessible via a fold out step, and ensures an excellent night's sleep with its comfortable Froli spring system, foam mattress and under-bed ventilation/heating. A recessed step at the entrance and an electric step makes access to the cabin easy. Overhead lockers all round and on one side of the Luton provide plenty of storage capacity. The waste water tank and dump value is fully insulated and fitted into an aluminium tray at the rear of the vehicle.







Why a Bimobil Demountable?



Two vehicles in one

Campervan

- · Be flexible on your journey. Leave the habitation cabin in that unique, beautiful and safe spot, don't bother to pack, just demount the cabin and use the base vehicle to go shopping or for day trips.
- · The pickup truck can be used as a primary vehicle for everyday use for leisure and work purposes.
- · This versatile vehicle provides a cost effective option, in having one vehicle, one insurance, one set of maintenance costs.
- · The pickup trucks are strong and useful ve-

- · The Husky demountable cabins are wide enough to sleep across the vehicle, allowing for clever design and spacious layouts, which are fully self-sufficient for extensive travel.
- The coach-built sandwich panel constructed cabin is completely separated from the vehicle cab area, making the living quarters extremely well insulated. Cosy warm in winter, and cool in summer. Bimobil cabins are fully winterised for all year round use.

